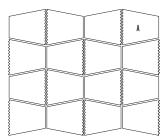




VALENCIA

DESCRIPTION: Fire pit **TEXTURE:** Split Face and Aged

PALLET OVERVIEW





TECHO-BLOC WARRANTY APPLIES TO BRANDON STONES
THE WARRANTY **DOES NOT APPLY** TO ACCESSORY KIT

NOTES

A Spark screen should always cover the fire bowl when the fireplace is in use.

Insert sold separately. Techo-Bloc is not responsible for any damages to the firepit if it is not installed with a sleeve or accessory kit. The firepit is not designed for large fires. Fire should be contained at least 6" away from the firepit wall blocks. Overheating could lead to heat damage to the firepit components.

See 123 for more technical information.

Gas insert kit available and sold separately (Natural Gas or Liquid Propane).

The kit includes: Brass Burner (180K BTU), Aluminum Plate, Ignition control (push button), collars, vents, aluminum cover and black lava rock.

Specifications per pallet	Imperial	Metric
Cubing	80 units	80 units
Approx. Weight	1 557 lbs	706 kg
Height	14 ¾ in	375 mm
Exterior Diameter	48 ¹⁵ ⁄ ₁₆ in	1 243 mm
Interior Diameter	29 ½ in	740 mm
Number of rows	5	

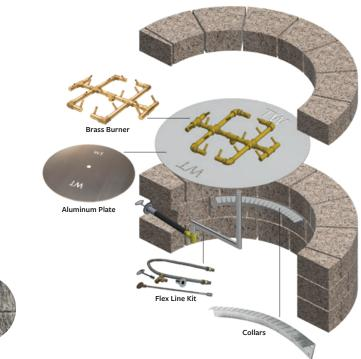


dimensions		in	mm	Units/pallet
	Height	2 15/16	75	80 units
	Depth	9 13/16	250	
	Length	9 3/4	247	

Insert



Gas Insert







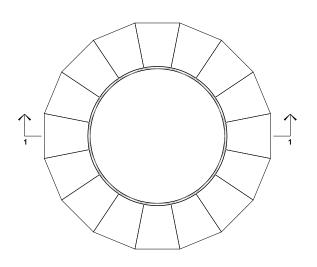
Sandlewood

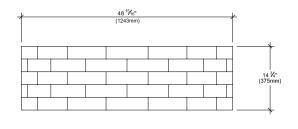




INSTALLATION GUIDE

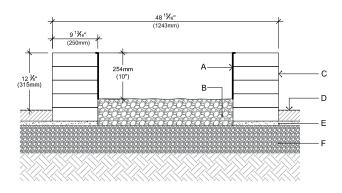
VALENCIA FIRE PIT (KIT)





ELEVATION A

TOP VIEW



SECTION 1-1

- A. STEEL BOX INSERT
- **B.** CLEAN STONE 3/4" (20 mm), 6" (150 mm) THICK
- C. VALENCIA BLOCK
- **D.** TECHO-BLOC PAVERS OR SLABS
- E. SETTING BED 1" (25 mm)
- **F.** COMPACTED GRANULAR BASE 0-3/4" (0-20 mm)

QUANTITY OF MATERIALS REQUIRED

- Valencia block: 80

NOTE: Secure the blocks using a heat resistant concrete adhesive. The installer must ensure that the installation and use of the fire pit comply with local regulations and code requirements.

Consult our Installation Guide in our website for a detail step by step installation.