Castlescape



Dimensions

Size(s):

4 11/16 x 6 1/4 x 2 3/8

6 1/4 x 6 1/4 x 2 3/8

6 1/4 x 9 3/8 x 2 3/8

Square Foot/Cube: 106

Stones per square foot: 3.4

Thickness: 23/8 (6cm)

Weight: 25lbs. per sq. ft. (appx.)

Designed to meet ASTM C-936 specifications

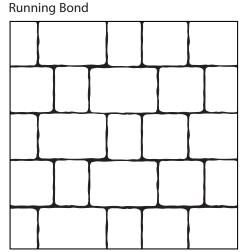
Applications

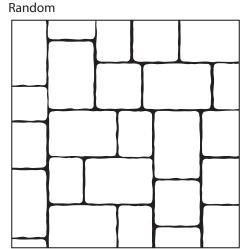
Commercial/ Residential Industrial Driveways
Parking Lots Patios
Streetscapes Pool Decks
Street Entrances Sidewalks
Ports Steps, Risers

Medians Crosswalks


Vehicle Showrooms

Installation Patterns





Random T Pattern



1735 SE Federal Highway Stuart, FL 34994 Ph. 772.223.7287 Fx. 772.223.7227

