# EPIC EDGE INSTALLATION GUIDE

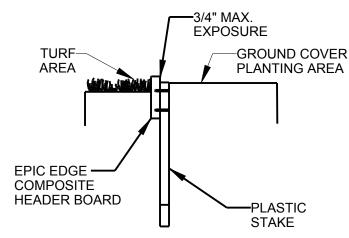
EPIC EDGE composite header board is extruded from recycled plastic and wood generating edging material that delivers superior performance without sacrificing natural appearance.

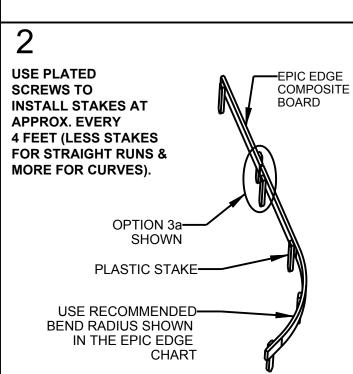
Strong, flexible and durable, EPIC EDGE allows you to define landscapes that are low maintenance, will not rot and will hold it's intended position.

By following these simple steps you can

DIG DOWN INTO THE GROUND. EXPOSE AS LITTLE BOARD AS POSSIBLE. 3/4" MAXIMUM RECOMMENDED. THIS REDUCES THERMAL EXPANSION.

achieve a professional installation.

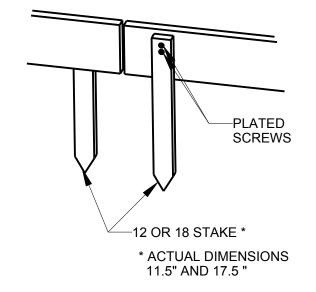




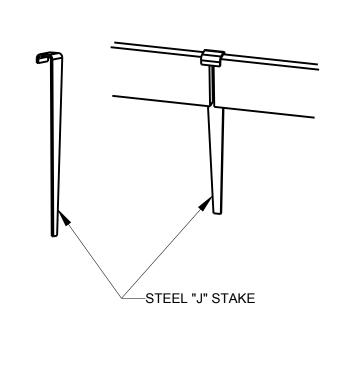
## SELECT FROM OPTIONS BELOW TO CONNECT EPIC EDGE BOARDS

3a USE TWO STANDARD STAKES MOUNTED ON OPPOSING SIDES LEAVING A GAP FOR THERMAL EXPANSION. USE PLATED SCREWS TO JOIN BOARD TO STAKE.

3

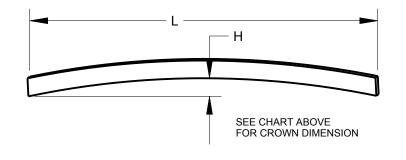


3b USE A STEEL"J" STAKE LEAVING A GAP FOR THERMAL EXPANSION



#### **EPIC EDGE CHARTS**

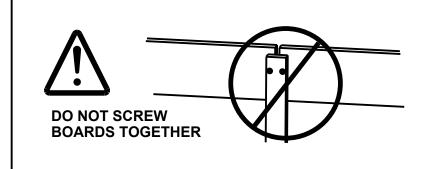
DIMENSIONS					
NOMINAL DESCRIPTION	ACTUAL DIMENSION D x H x L	MIN. BEND RADIUS	MAX. CROWN H/L		
4 X 20	.72in X 3.35in X 20ft 1.82cm X 8.5cm X 6.09m	36"	19" / 20'		
6 X 20	.72in X 5.35in X 20ft 1.82cm X 13.58cm X 6.09m	36"	9" / 20'		



ORDER NUMBER AND COLOR			COLOR	
	NOMINAL DESCRIPTION	PRODUCT NUMBER	COLOR	
	4 X 20	100041851	CARMEL BROWN	
	6 X 20	100036756		

THERMAL GAP		
NOMINAL DESCRIPTION	THERMAL GAP	
4 X 20	1/8"	
6 X 20		

EPIC EDGE COMPOSITE
BOARDS MUST BE ABLE
TO EXPAND AND
CONTRACT AS
TEMPERATURES CHANGE.
ALWAYS INSTALL WITH
THE SPECIFIED GAP.



#### **ACCESSORIES CHARTS**

### AVAILABLE ACCESSORIES FOR BENDA BOARD PLASTIC AND EPIC EDGE COMPOSITE BOARD PRODUCTS

ACCESSORY DESCRIPTION

**ACTUAL** 

PRODUCT

AC	AND COLOR	DIMENSION D x H x L	NUMBER
1	12 BENDA BOARD PLASTIC STAKE / REDWOOD	.67in X 11.75in X1.38in 1.7cm X 29.84cm X 3.5cm	100036740
2	18 BENDA BOARD PLASTIC STAKE/ REDWOOD	.67in X 17.75in X1.38in 1.7cm X 45.08cm X 3.5cm	100036741
3	12 BENDA BOARD PLASTIC STAKE/ SAND	.67in X 11.75in X1.38in 1.7cm X 29.84cm X 3.5cm	100036742
4	12 BENDA BOARD PLASTIC STAKE/ CARMEL BROWN	.67in X 11.75in X1.38in 1.7cm X 29.84cm X 3.5cm	100046315
5	STEEL J STAKE 1 X 4 / REDWOOD	1.35in X 12.75in X 1.28in 3.42cm X 32.38cm X3.25cm	200079367
6	STEEL J STAKE 1 x 4 / SAND	1.35in X 12.75in X 1.28in 3.42cm X 32.38cm X3.25cm	200079371
7	STEEL J STAKE 1 x 4 / BLACK	1.35in X 12.75in X 1.28in 3.42cm X 32.38cm X3.25cm	200102712
8	STEEL J STAKE 2 x 4 / REDWOOD	1.5in X 11in X 1.75in 3.81cm X 27.94cm X 4.44cm	200079370
9	12 PRE-DRILLED STAKE / TEAK BROWN	.67in X 11.75in X 1.38in 1.7cm X 29.84cm X 3.5cm	200102648
10	18 PRE-DRILLED STAKE / TEAK BROWN	.67in X 11.75in X 1.38in 1.7cm X 45.08cm X 3.5cm	200102649
11	12 REDWOOD STAKE (ACTUAL REDWOOD)	.68in X 11.5in X 1.45in 1.7cm X 29.2cm X 3.7cm	200079372
12	18 REDWOOD STAKE (ACTUAL REDWOOD)	.68in X 17.5in X 1.45in 1.7cm X 44.4cm X 3.7cm	200109153
13	1 x 4 STEEL HAIRPIN	.14in X 13in X 1.25in 3.5mm X 33.02cm 3.17cm	200079368
14	2 x 4 STEEL HAIRPIN	.16in X 13in X 1.8in 4mm X 33.02cm 4.57cm	200079369
15	#6 GALVANIZED SCREWS	1-1/4in 3.05cm	200079375
16	#6 GALVANIZED SCREWS	2in 5.08cm	200079376

NOMINAL DESCRIPTION	RECOMMENDED ACCESSORIES (REFER TO CHART ABOVE)	
4 x 20	4 5 0 10 15	
6 x 20	4,5,9,10,15	

USE COARSE WOOD WORKING TOOLS FOR CUTTING & DRILLING

www.epicplastics.com