Filter Multiport Valve



water technology

EMAUX WATER TECHNOLOGY CO., LTD

ADDRESSFlat A-D, 20/F., Kai Bo 22, 22 Wing Kin Road, Kwai Chung, Hong Kong PHONE +852 2832 9880 www.emauxgroup.com

♦ YOUR PREMIER SUPPLIER

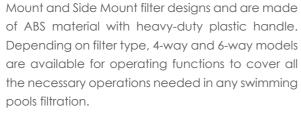
Available from:

Pool & Spa Equipment



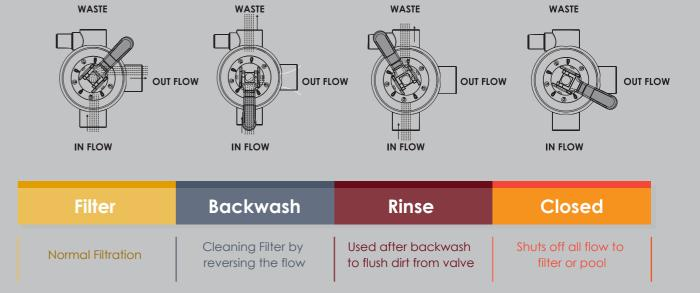
Product Features:

- 1.00% tested for pressure and watertightness
- 2. Easy installation, maintenance, and servicing
- 3. Constructed with sturdy ABS and marine-grade stainless steel
- 4. Designed for superior durability
- Commercial multiport valves are cost efficient and space-saving compareed to the butterfly valve manifolds

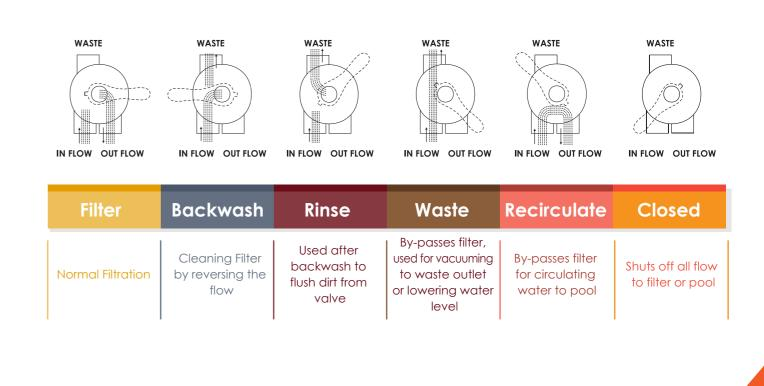




Functions: 4-Way Multiport Valve



Functions: 6-Way Multiport Valve



Multiport Valve Multiport Valve



Top Mount Multiport Valve

1 inch 6-Way Top Mount Valve (MPV06)

For Top Mount Deep Bed Filters / Emaux HD Series Deep Bed Filters

Connection

Thread Type

Max Working Pressure

700kPa/101psi/7bar

Factory Testing Pressure

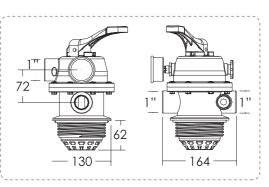
1500kPa/217psi/15bar

Max Water Temperature

50°C (122°F)

Flow Rate

5m³/h at 400kPa/58psi/4bar



Code	Model	Description
88281403	MPV06	Valve only



1.5 inch 4-Way Top Mount Valve (MPV05)

For Top Mount Fiberglass and Plastic Filters / Emaux FSP Series Filter Systems

Connection

Clamp Type

Max Working Pressure

400kPa/58psi/4bar

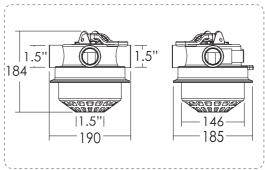
Factory Testing Pressure 700kPa/101psi/7bar

Max Water Temperature

50°C (122°F)

Flow Rate

17m³/h at 400kPa/58psi/4bar







1.5 inch 4-Way Top Mount Valve (MPV16)

For Top Mount Plastic Filters / Emaux Ultra (FSU Series) Filter Systems

Connection

Clamp Type

Max Working Pressure

200kPa/28psi/2bar

Factory Testing Pressure

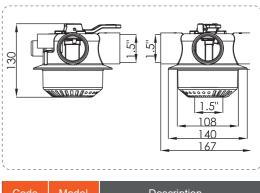
350kPa/50psi/3.5bar

Max Water Temperature

50°C (122°F)

Flow Rate

17m³/h at 200kPa/28psi/2bar







Top Mount Multiport Valve

1.5 inch 6-Way Top Mount Valve (MPV01)

For Top Mount Fiberglass and Plastic Filters / Emaux V, P Series Filters

Connection

Clamp Type

Max Working Pressure

400kPa/58psi/4bar

Factory Testing Pressure

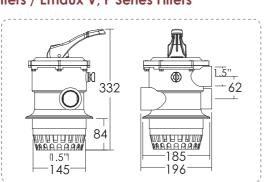
700kPa/101psi/7bar

Max Water Temperature

50°C (122°F)

Flow Rate

17m³/h at 400kPa/58psi/4bar



Code	Model	Description
88280105	MPV01	Valve only
88280150	MPV01	Valve with 1.5" union set x 3 and pressure gauge

1.5 inch 6-Way Top Mount Valve (with Turn-Lock Lid) (MPV07)

For Top Mount Fiberglass and Plastic Filters / Emaux MFV Series, T Series, TMG Series 500/650 Filters. Turn-Lock Lid allow Tool-Free Servicina

Connection

Clamp Type

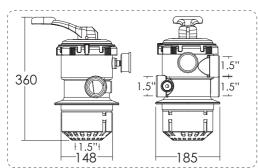
Max Working Pressure 400kPa/58psi/4bar

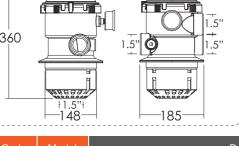
Factory Testing Pressure 700kPa/101psi/7bar

Max Water Temperature

50°C (122°F)

Flow Rate 17m³/h at 400kPa/58psi/4bar





`	1 140	1 100 1
Code	Model	Description
88281505	MPV07	Valve only
00004550	140) (07)/ l ''' 4.5" '

2 inch 6-Way Top Mount Valve (MPV02)

For Top Mount Fiberglass Filters / Emaux V, TMG Series Filters

Connection Bolt Type

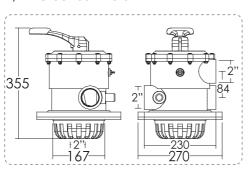
Max Working Pressure 400kPa/58psi/4bar

Factory Testing Pressure 500kPa/72psi/5bar

Max Water Temperature

50°C (122°F)

Flow Rate 27m³/h at 400kPa/58psi/4bar





Code	Model	Description
88280306	MPV02	Valve only
88280351	MPV02	Valve with 2" union set x 3 and pressure gauge
91902322	MPV02	Valve for TMG750/TMG900 (Valve only)
91902522	MPV02	Valve for TMG750/TMG900 (with 3 sets union and pressure gauge)

2 inch 6-Way Top Mount Valve (with Turn-Lock Lid) (MPV08)

For Top Mount Fiberglass and Plastic Filters / Emaux V650(PB), MFV Series Filters Turn-Lock Lid allow Tool-Free Servicing

Connection

Clamp Type

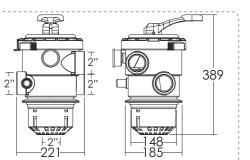
Max Working Pressure 400kPa/58psi/4bar

Factory Testing Pressure 500kPa/72psi/5bar

Max Water Temperature

50°C (122°F)

Flow Rate 27m³/h at 400kPa/58psi/4bar



`	<u> </u>	H183
Code	Model	Description
88281506	MPV08	Valve only
88281551	MPV08	Valve with 2" union set x 3 and pressure gauge

2 inch 6-Way Top Mount Valve (MPV11)

For Top Mount Fiberglass Filters / Emaux V Series Filters

Connection

Clamp Type

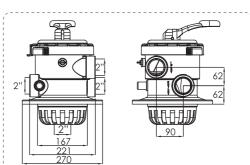
Max Working Pressure 400kPa/58psi/4bar

Factory Testing Pressure 500kPa/72psi/5bar

Max Water Temperature

50°C (122°F)

27m³/h at 400kPa/58psi/4bar





Code	Model	Description
88281606	MPV11	Valve only
88281651	MPV11	Valve with 2" union set x 3 and pressure gauge

2.5 inch 6-Way Top Mount Valve (MPV12)

For Top Mount Fiberglass and Plastic Filters / Emaux V Series Filters

Connection Bolt Type

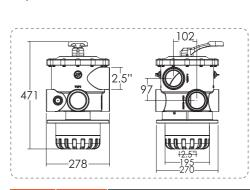
Max Working Pressure 400kPa/58psi/4bar

Factory Testing Pressure 500kPa/72psi/5bar

Max Water Temperature

50°C (122°F)

36m³/h at 400kPa/58psi/4bar





Code	Model	Description
88280307	MPV12	Valve only
88280352	MPV12	Valve with 2.5" union set x 3 and pressure gauge

Multiport Valve - Top Mount Multiport Valve - Top Mount

Side Mount Multiport Valve



Side Mount Multiport Valve

1.5 inch 6-Way Side Mount Valve (MPV03)

For Side Mount Filters / Emaux MAX, SP, S, SR Series Filters

Connection

Union Connection

Max Working Pressure

400kPa/58psi/4bar

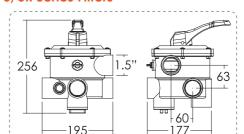
Factory Testing Pressure 700kPa/101psi/7bar

Max Water Temperature

50°C (122°F)

Flow Rate

17m³/h at 400kPa/58psi/4bar





Code	Model	Description
8280805	MPV03	Valve only
8280830	MPV03	Valve with Piping Kit for SP, S & MFS series (without union set)
8280831	MPV03	Valve with Piping Kit for SR & SMG series (without union set)
8280811	MPV03	Valve with Piping Kit (short 90° elbow), 1.5" union set x 3 and pressure gauge for SP, S & MFS series
8280810	MPV03	Valve with Piping Kit (long 90° elbow), 1.5" union set x 3 and pressure gauge for SR & SMG series

2 inch 6-Way Side Mount Valve (MPV04)

For Side Mount Fiberglass and Plastic Filters / Emaux MAX, S Series Filters

Connection

Union Connection

Max Working Pressure

400kPa/58psi/4bar

Factory Testing Pressure

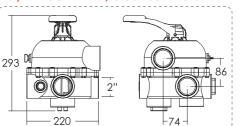
500kPa/72psi/5bar

Max Water Temperature

50°C (122°F)

Flow Rate

27m³/h at 400kPa/58psi/4bar





Code	Model	Description
8280806	MPV04	Valve only
8280833	MPV04	Valve with Piping Kit for S, SR, SMG, SDB series filter (without union set)
8280832	MPV04	Valve with Piping Kit for MFS series filter (without union set)
	MPV04	Valve with Piping Kit (long 90° elbow),
8280813		2" union set x 3 and pressure gauge for S, SR, SMG, SDB series filter
		Valve with Piping Kit (short 90° elbow),
8280812	MPV04	2" union set v.3 and pressure gauge for MES series filter

2.5 inch 6-Way Side Mount Valve (MPV13)

For Side Mount Fiberglass & Deep Bed Filters / Emaux S & SDB Series Filters

Connection

Union Connection

Max Working Pressure

400kPa/58psi/4bar

Factory Testing Pressure

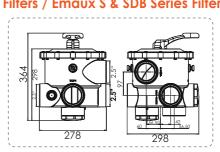
500kPa/72psi/5bar

Max Water Temperature

50°C (122°F)

Flow Rat

36m³/h at 400kPa/58psi/4bar





Code	Model	Description
88280807	MPV13	Valve only
88280815	MPV13	Valve with Piping Kit, 2.5" union set x 3 and pressure gauge for S & SDB series filter
88280834	MPV13	Valve with Piping Kit for S & SDB series filter

Commercial Side Mount

Notes

Commercial 3 inch 6-Way Side Mount Valve (MPV14)

For Side Mount Commercial Filters / Emaux S, NL, K Series Filters

Connection

Flange Type

Max Working Pressure

400kPa/58psi/4bar

Factory Testing Pressure

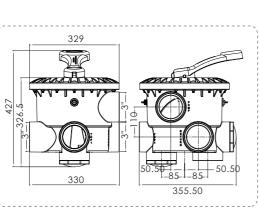
500kPa/72psi/5bar

Max Water Temperature

50°C (122°F)

Flow Rate

52m³/h at 400kPa/58psi/4bar





Code	Model	Description
88280808	MPV14	Valve only
88280816	MPV14	Valve with Piping Kit Male Adaptor for S series filter
88280817	MPV14	Valve with Piping Kit Male Adaptor for S, NL,E, K series filter

Commercial 4 inch 6-Way Side Mount Valve (MPV15)

For Side Mount Commercial Filters / Emaux NL, K Series Filters

Connection

Flange Type

Max Working Pressure

400kPa/58psi/4bar

Factory Testing Pressure

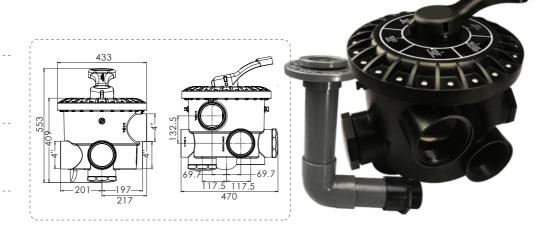
500kPa/72psi/5bar

Max Water Temperature

50°C (122°F)

Flow Rate

108m³/h at 400kPa/58psi/4bar



	Code	Model	Description
	88280809	MPV15	Valve only
-	88280818	MPV15	Valve with Piping Kit Male Adaptor for NL,E, K series filter

P 9 Multiport Valve - Commercial Side Mount